

Mach, CD81, Satin Nickel Designed by Colombo Design Material: Brass.

## Mach.







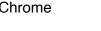








SC Satin Chrome







Polished Brass

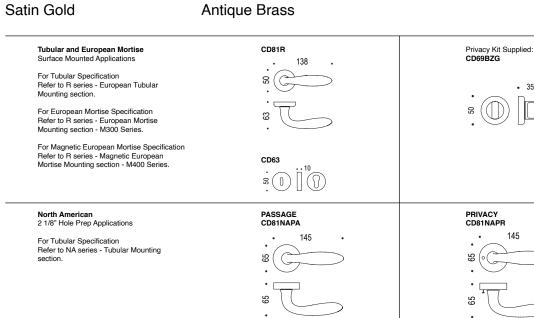






SG

AΒ

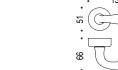


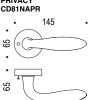




For Tubular Specification

section.



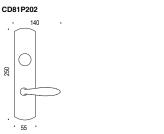



• 35 •





CD81HD





Entry Mounting section. For Mortise Specification Refer to P300 series - Mortise Suite Entry Mounting section.

