

Milla, LC31, Polished Brass / Satin Gold Designed by Luca Colombo Material: Brass.

Milla.









PC/SC Polished Chrome / Satin Chrome

PB/SG **Polished Brass** / Satin Gold

Tubular and European Mortise Surface Mounted Applications

For Tubular Specification Refer to R series - European Tubular Mounting section.

For European Mortise Specification Refer to R series - European Mortise Mounting section - M300 Series.

For Magnetic European Mortise Specification Refer to R series - Magnetic European Mortise Mounting section - M400 Series.





Privacy Kit Supplied: CD49BZG

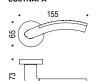


North American

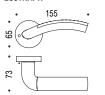
2 1/8" Hole Prep Applications

For Tubular Specification Refer to NA series - Tubular Mounting section.

PASSAGE LC31NAPA



PRIVACY LC31NAPR



Heavy DutyTubular or Mortise thru-bolted applications.

For Tubular Specification Refer to HD series - Tubular Mounting section.

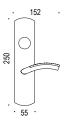
For Mortise Specification Refer to HD series - Mortise Lock Mounting section.

LC31HD



For Mortise with plate Specification Refer to P200 series - Mortise Lock Mounting section.

LC31P202



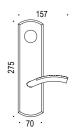
Suite Entry

Keyed Entry Tubular or Mortise

For Tubular Specification Refer to P300 series - Tubular Suite Entry Mounting section.

For Mortise Specification Refer to P300 series - Mortise Suite Entry Mounting section.

LC31P302



Optional plate: LC31P300

